LCRProprietas Environmental Management System

ABOUT What is LCRP-EMS?

LCRP-EMS is a platform specifically designed for the UK social housing market.

LCRP-EMS uses IOT and Cloud technology to change the way social landlords interact with properties.

LCRP-EMS centralises multiple data streams into one central data source.

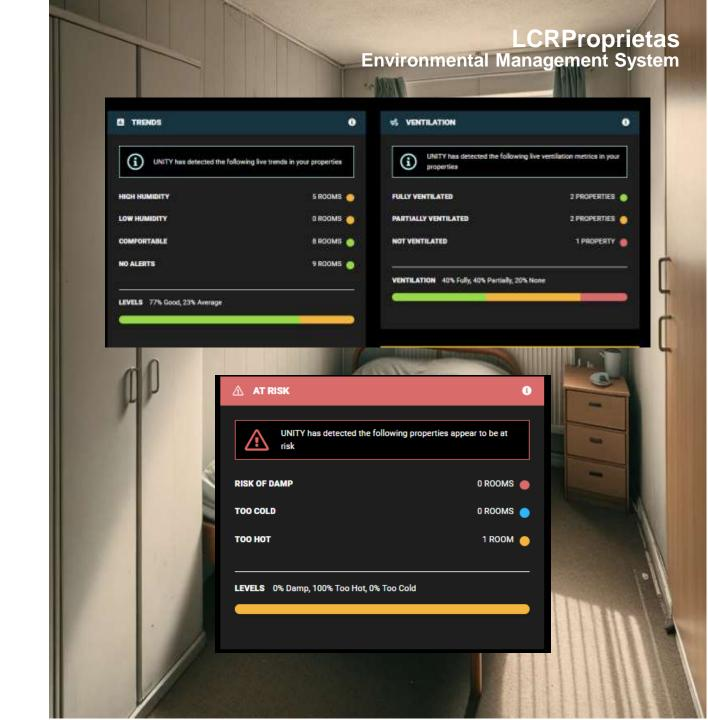
LCRP-EMS delivers actionable data insights to tenants and social landlords alike.



Key Challenges of 2024/25

- Damp, Mould and Condensation
- High Maintenance Costs
- Lack of Data and Visibility
- Resident Engagement and Education

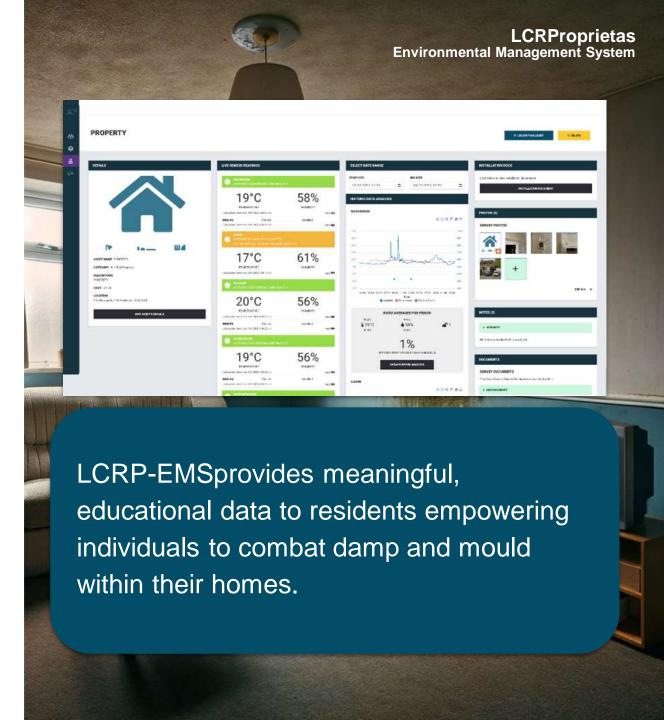




ABOUT LCRP-EMS

LCRP-EMS gives social landlords access to data to enhance the ability to deliver specific, proactive, data driven property maintenance.



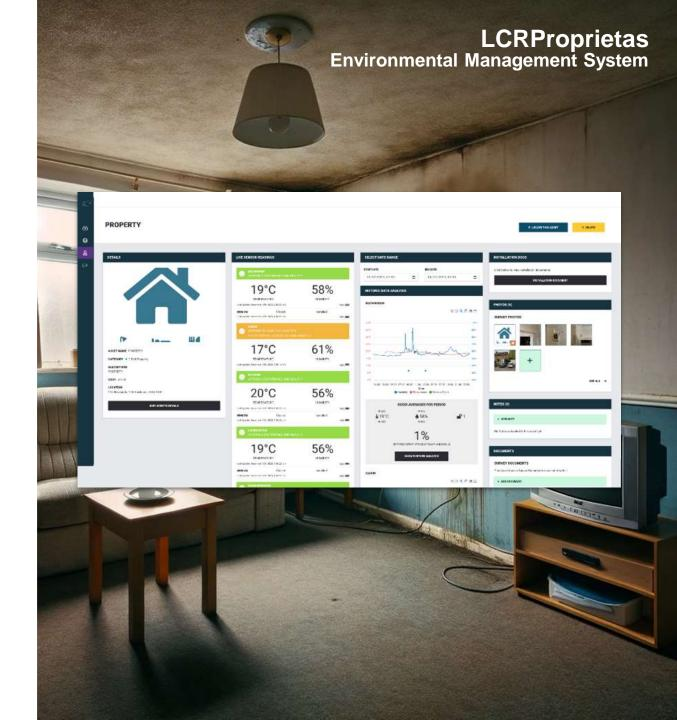


Damp and Mould

Detection & Prevention CRP-EMS measures ventilation,

temperature and humidity. By providing good, sensor-based data, residents and social landlords can identify and prevent the conditions that lead to a build-up of damp, mildew and mould

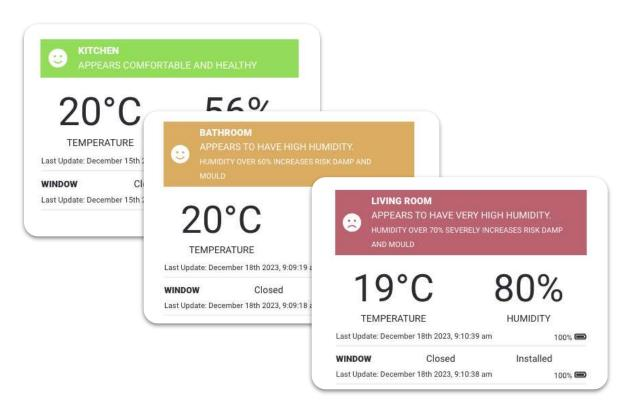




Solution

Connected Homes

LCRP-EMS deploys IOT devices to monitor Temperature, Humidity and Window events in customer homes



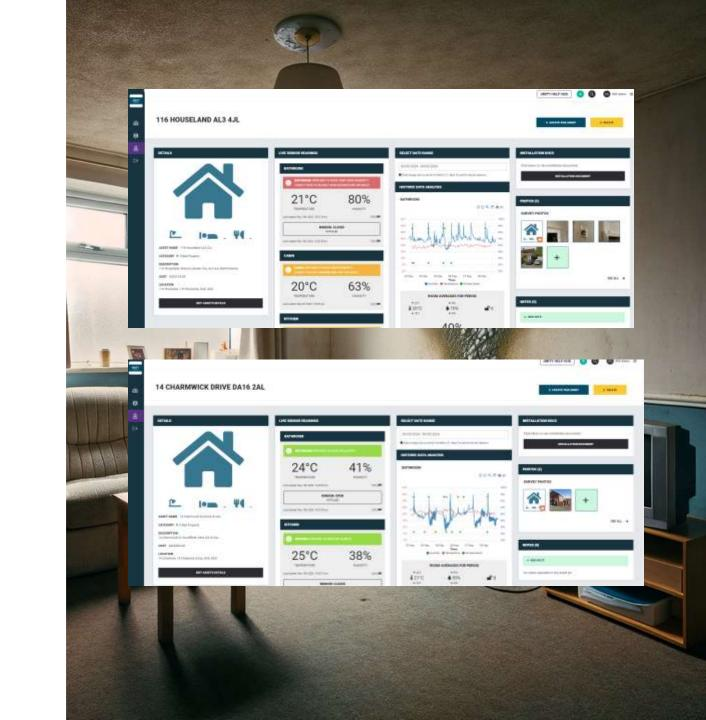


Solution

Residential Page

LCRP-EMS residential page offers real time insight into property conditions including:

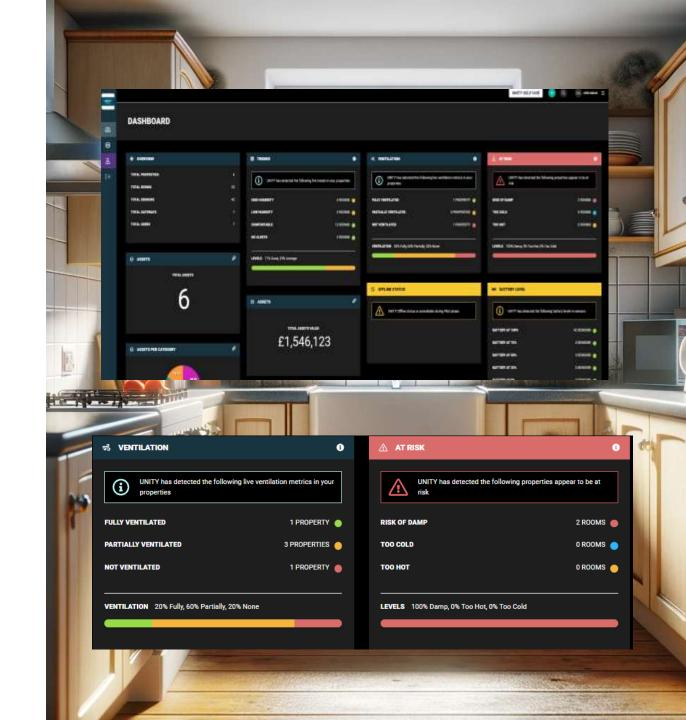
- Live Readings with rag status (Red, Amber, Green)
- Historical Graphed Data
- Averaged and Aggregated Data
- Asset Management Functions



Solution Management Interface

LCRP-EMS management interface provides an overview of monitored properties, giving a way to monitor the entire portfolio. With it displaying:

- -Key trends from sensor data
- -Properties at risk from damp and mould, fuel poverty, and extreme heat.
- -Offline sensor and battery management.

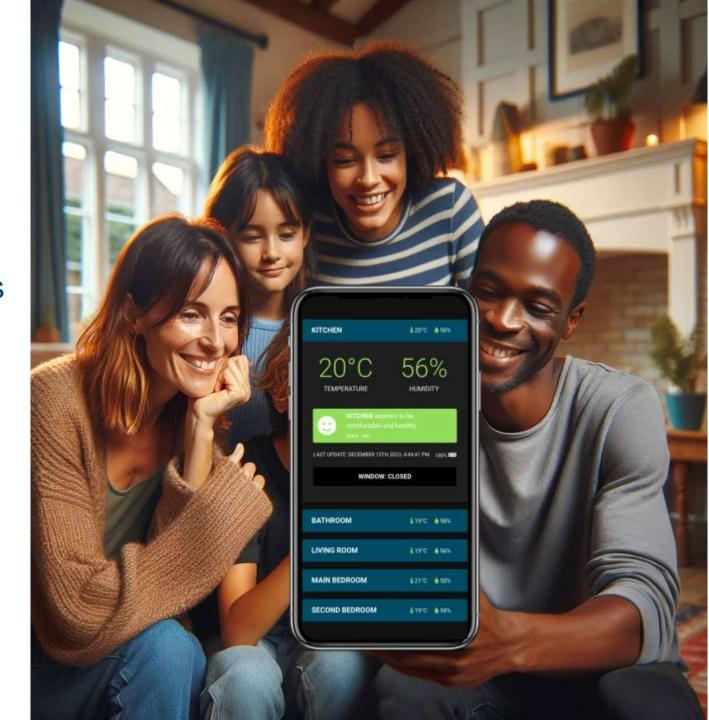


Solution

User Interface App

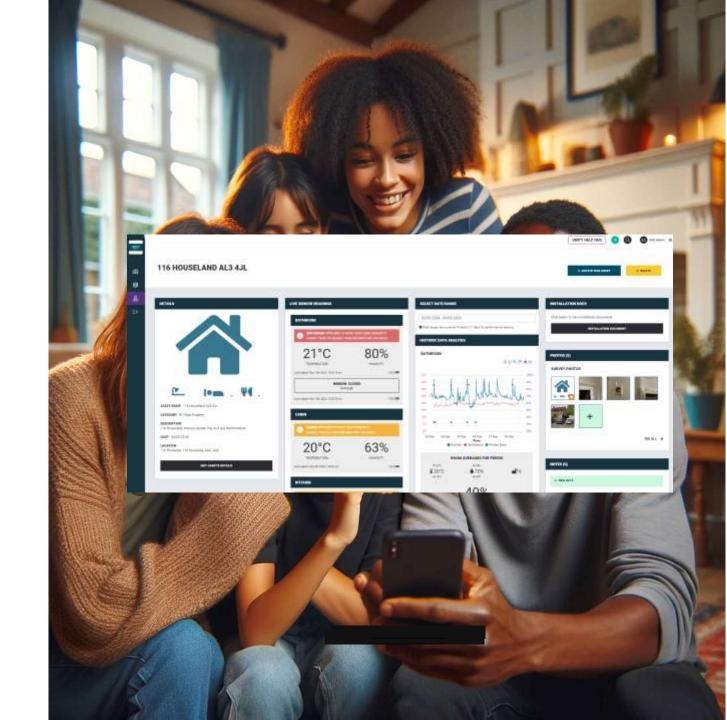
LCRP-EMS has a companion app displaying live home data in a clear, easy to read format, with direct access to our Help Hub.

- Live whole home readings.
- Personalised tips for customer homes
- Access to Help Hub materials
- Supports Multi Language



Solution Additional Info

- -All sensors are connected via Bluetooth and our gateway is cellular enabled, LCRP-EMS does not require household WIFI
- -All sensors are wireless and do not require cabling
- **-LCRP-EMS** has a fast installation process and can be **installed in under 20 minutes**
- **-LCRP-EMS** gateway costs **less than £0.50** per year to run
- -Organisations have full access to LCRP-EMS, with customers having access to live, read only data.

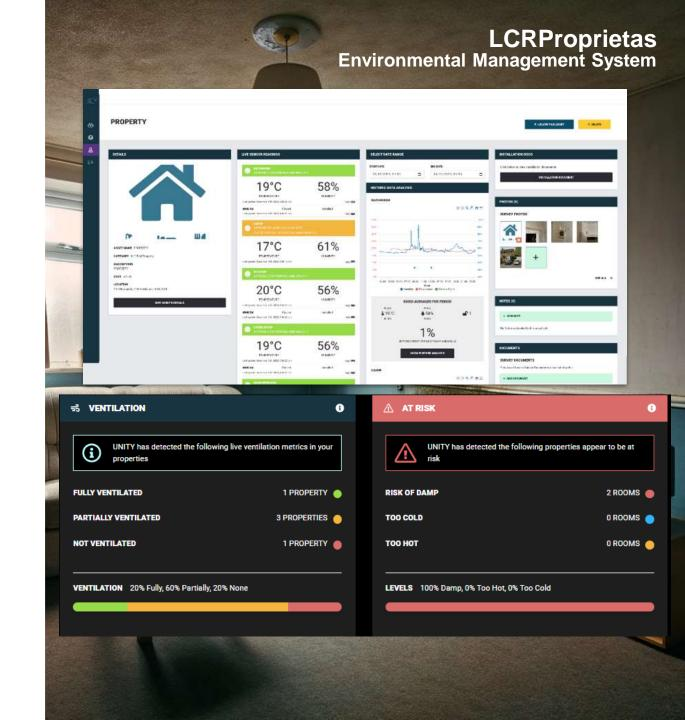


Results and Benefits

LCRP-EMS

LCRP-EMS lets social landlords access previously unavailable data and insights from your property portfolio and tenants

- Detects and combats damp and mould helping both tenants and social landlords.
- Helps reduce fuel poverty through education and insights.
- Helps tenant education through our LCRP-EMS Help Hub.
- Helps identify where remedial work is needed most urgently
- Identifies if remedial work has been successful.
- Provides data in legal cases.
- Helps adherence to Awaab's Law and government key messaging
- Assists with **Data Driven** Decision Making



ABOUT

LCRP-EMS Future

LCRP-EMS is never standing still, and we have our own in-house development team. We currently have the below areas we have road mapped currently:

- -Room Alerts
- -Hierarchy League Tables
- -Notifications



